

April 2021

Product Release Notes

API & GUI

Salutary Data's Leadership Team wants to express a huge THANK YOU to our customers. We appreciate your enthusiasm and great feedback as early adopters!

Scott Gordon, CEO & Co-Founder

Jeff Clewley, CTO & Co-Founder

Ryan Quinn, VP of Partnerships & Sales

Dan Schimmel, VP Products & Board Advisor

Salutary API Information

API Power TIPS:

Two Use Cases supported for both Email and Linked In URL matching:

- Up to 10,000 emails or Linked URLs in the V1.0 (non-CSV) APIs
- Upload a CSV file with 40,000+ inputs (1 Mb max file size)

Use Get Counts API to build a free Contact Count Engine into your own UI application

Track previous downloads on your downloads page of your profile to see matches or to re-download your files

Salutary API



Salutary API Documentation

This documentation will describe how to use salutary API in details

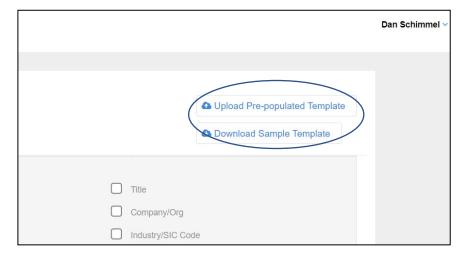
API LIST

- 1. Get Contacts by Email API v1.0
- 2. Get Contacts by Email from CSV API v1.1
- 3. Get Contacts by Linkedin URL API v1.0
- 4. Get Contacts by Linkedin URL from CSV API v1.1
- 5. Get Counts API v1.0

Salutary GUI Highlights

NEW FEATURE: Greatly Expanded Pre-Population of Search Inputs

- Download the Sample Template (CSV file).
- Increased capacity: enter up to 30,000 search input values, across your choice of 14 comprehensive search fields
- Upload your Template--instantly pre-populating inputs into the UI
- Get Counts, refine your search, and Download Contacts as required



USE CASES

Account-Based Marketing:

- Preload a list of your top 1,000 target company accounts via their domain names
- Run an initial count
- Further narrow your search with other fields in the UI

Precise contact searching by the powerful "Title" field

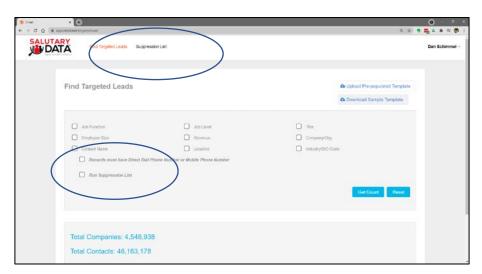
- Pre-populate 500 specific titles from your area of interest
- Get a count, further refine by size of company and level

Convenient upload of a large group of inputs automatically

- SIC Codes
- ZIP Codes
- Function Type
- Level
- ...plus 10 other variables

NEW FEATURE: Suppression Lists

- Click the Suppression List feature:
- Select one of three Suppression Templates: Company URL, LinkedIn URL, or Email
- Enter up to 30,000 input values you want to suppress from your Count results
- Upload your Suppression Template
- Click Run Suppression List box and select a current or previous list
- Get Counts, refine your search, and Download Contacts as required





USE CASES

Add Net-New contacts to your internal list

 Exclude matched records in which you already have an email or LinkedIn URL

Find new B2B targets matching your chosen criteria

 But exclude any which match your internal list of, say 5,000 accounts indicated by Company URL

Re-use your uploaded suppression lists on Salutary Data's software for future searches

NEW FEATURE: Enhanced search options for "Records Must Have a..." selector

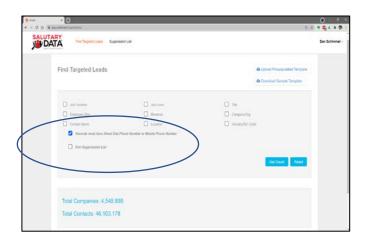
Additional Search options: Find contacts where records must have:

- Mobile Only
- Direct Dial Only
- LinkedIn URLOnly

New Database Improvements in this Release include:

- 27M Linked In URLs
- 23M Direct Dial numbers
- 6M+ Mobile phone numbers

... With big plans for more data soon!



Salutary Tips

TECH ADVICE: To take full advantage of all new changes and features, we strongly recommend you hard refresh your browser cache, typically:

- On a PC: Ctrl F5, Ctrl reload or Ctrl shift R
- On a Mac: Command Shift R, or Shift reload

UI Power TIP: Keyword Searching Company Name & Title

Use Cases:

- Keyword searching Company Name can improve on SIC
- Keyword search on Title gives you even more accuracy

In this example, "solar" in company name found 22,470 contacts

